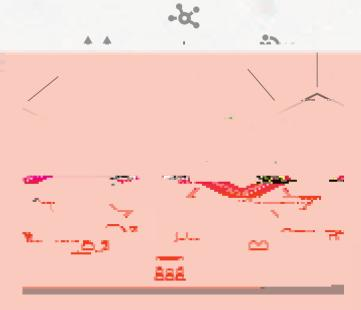
# INCREASING EQUITY AT THE WORKPLACE

→ AD ♥/ → ▼/ ∛

10-



## STEP : BENCHMARK

111

III DE



### Directors Marcie Pitt-Catsouphes, PhD Samuel L. Bradley, Jr., DSW Kathleen Christensen, PhD

is an initiative of the Center for Social Innovation at the Boston College School of Social Work. www.bc.edu/workequity

#### Questions? Please contact us at workequity@bc.edu

We are also appreciative of our partnership with SHRM and its support of this study. To read more about this study, go to: https://www.bc.edu/content/bc-web/schools/ssw/sites/center-for-social-inno-vation/projects/the-national-study-of-workplace-equity.html

### 2.0 Introduction

Step 2 enables your organization to benchmark your responses to the Audit of your Supervision and Mentoring System (completed in Step 1) against the ndings of the National Study of Workplace Equity<sup>1</sup>.




Figure 6: Step 2 of the Supervision and Mentoring System Toolkit

## 2.1 Roles and Responsibilities

The Leader(s) of your Supervision and Mentoring System Equity Initiative should assume responsibility for Task 1 (recording the average scores pertaining to the Audit questions) and Task 2 (comparing your organization's average scores to the dataset of the National Study of Workplace Equity).

The Equity Initiative Committee can meet and discuss the implications of the benchmarking results.

## 2.2 Step 2 Tasks

Continue to next page

<sup>1</sup> Work Equity is grateful for funding received from WorkRise for the National Study of Workplace Equity. We are also appreciative of our partnership with SHRM and its support of this study. To read more about this study, go to: https://www.bc.edu/content/bc-web/schools/ssw/sites/center-for-social-innovation/projects/the-national-study-of-work-place-equity.html

## Task 1: Compare Your Organization's Average Scores on the Equity Audit to the National Study of Workplace Equity

### Supervision and Mentoring System Toolkit Worksheet #4 Your Organization's Average Audit Scores

#### Directions:

In the right-hand column, your Leader(s) should record the information from Worksheet #3 that you completed in Step 1 of this Toolkit.

You will use the average scores from this Worksheet #4 to complete Worksheet #5 below.

|   | Your Organization's Average<br>Scores<br>From Worksheet #3 (scores<br>ranging from 1.0 to 4.0) |
|---|--|
| 1. To what extent does your organization have written policies which ensure the fairness of employee access to high-quality mentoring and supervision?  |  |
| 2. To what extent are employees in your organization able to request a mentor for career development purposes?  |  |
| 3. To what extent does your organization require that supervisors/managers will participate in training about equity and inclusion at the workplace?  |  |
| 4. To what extent does your organization expect that supervisors/managers will demonstrate competencies related to equity and inclusion at the workplace?   |  |
| 5. To what extent does your organization routinely audit the fairness of supervision and mentoring?   |  |
| 6. To what extent does your organization hold one or more employees (e.g., supervisors; Director of DEI, etc.) accountable for monitoring the fairness of employees' access to high-quality supervision and mentoring?                          |  |
| 7. To what extent do the actions of your organizational leaders indicate that they believe that there is a connection between the organization's DEI initiatives and the fairness of employee access to high-quality supervision and mentoring? |  |
| 8. To what extent does your organization set expectations that managers and supervisors will foster an inclusive climate in their teams?  |  |
| 9. To what extent does your organization provide employees equitable access to information about supervision and mentoring?   |  |

4

### Task 2: Benchmark

#### Directions:

The Leader(s) of your Equity Initiative should record your organization's average scores (from Worksheet #4 above) on the graph below so that you can compare your score to the averages from the National Study of Workplace Equity.

> Supervision and Mentoring System Toolkit Worksheet #5 Compare Your Organization's Average Scores to the National Averages


> > Go to Page 6 for Worksheet #5

The members of your Equity Initiative Committee should discuss the state of the equity of your Supervision and Mentoring System in comparison to the scores from the National Study of Workplace Equity. The Leader(s) of your Equity Initiative can record key observations made by committee members below.

The members of your Equity Initiative Committee should discuss the *W* of the equity of your Supervision and Mentoring System in comparison to the scores from the National Study of Workplace Equity. The Leader(s) of your Equity Initiative can record key observations made by committee members below.

6

Supervision and Mentoring System Toolkit Worksheet #5 Compare Your Organization's Average Scores to the National Averages



Our analyses of the data from the National Study of Workplace Equity indicate that organizations with fewer than 500 employees are:

• *less* likely to require that supervisors/managers will participate in training about equity and inclusion at the workplace.

The members of your Equity Initiative Committee can discuss implications that the  $\mathcal{W}_{1}$  has for your Supervision and Mentoring Systems. The leader(s) of your Equity Initiative can record key observations made by committee members below.

## 52

# Go to Step 3 of the Supervision and Mentoring System Toolkit: Consider Variations in Equity



Figure 7: Step 3 of the Supervision and Mentoring System Toolkit