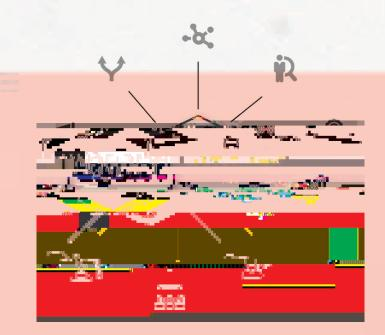
# INC EA ING E I A HE O KPLACE

EMPLOYEE PERFORMANCE ASSESSMENT AND FEEDBACK SYSTEM TOOLKIT



15

## EP : IMPLEMEN INNO A ION

111

111 134

#### ter en gjilt <del>fal e</del>t

Directors Marcie Pitt-Catsouphes, PhD Samuel L. Bradley, Jr., DSW Kathleen Christensen, PhD

Work Equity is an initiative of the Center for Social Innovation at the Boston College School of Social Work. www.bc.edu/workequity

> Questions? Please contact us at workequity@bc.edu

**Work Equity** is grateful for funding received from WorkRise for the National Study of Workplace Equity. We are also appreciative of our partnership with SHRM and its support of this study. To read more about this study, go to: https://www.bc.edu/content/bc-web/schools/ssw/sites/center-for-social-inno-vation/projects/the-national-study-of-workplace-equity.html

### 5.0 Introduction

This section of the Toolkit for the Employee Performance Assessment and Feedback System helps your organization get ready to implement a pilot of an innovation that can strengthen the equity of your Employee Performance Assessment and Feedback System.




Figure 12: Step 5 of the Employee Performance Assessment and Feedback System Toolkit

## 5.1 Roles and Responsibilities

The members of your Equity Initiative Committee will make recommendations about metrics and the plan for implementation of the pilot innovation.

It is likely that the success of the pilot will be enhanced if the leader(s) of your Equity Initiative consult(s) with people who might directly or indirectly a ect the implementation of the pilot – people such as supervisors, HR specialists, and members of your Strategic Operations Department.

## 5.2 Step 5 Tasks

Continue to next page

٦

# Task 1: Adopt Metrics for Possible Innovation in the Employee Performance Assessment and Feedback System.

Your organization might select one or more of the measures listed in Figure 13 below to gauge the success of changes made to your Diversity-Equity-Inclusion strategies

B (%)	МС	A (%)
	Distribution of performance ratings (e.g., "excellent" to "poor"), analyzed by demographic and social identity groups (as data are available).	
	% of employees "satis ed/very satis ed" with the quality of the feedback they receive from their supervisors, analyzed by demographic and social identity groups (as data are available).	
	% of employees "satis ed/very satis ed" with the performance assessment process, analyzed by demographic and social identity groups (as data are available).	
	% of employees who feel that the employee performance assessment process is "fair", analyzed by demographic and social identity groups (as data are available).	

Figure 13: Sample Metrics

;

5

Ì

Â

≥ 2•1

## Employee Performance Assessment and Feedback System Toolkit Worksheet #11 Your Ideas for Metrics

#### Directions:

The members of your Equity Initiative Committee can use the worksheet below to begin to plan for data collection that can help your organization assess the e ectiveness of your pilot innovation. The Leader(s) of your Equity Initiative Committee could invite top managers to suggest metrics that are important to strategic business goals and objectives.

	How will information be gathered?	What is the timing/frequency of data collection?	Who will be responsible for gathering the data?
Metric 1:			
Metric 2:			

### Task 2: Monitor the Implementation

Your organization will want to gather information about things that have gone well/not well with the pilot.

In addition, your organization might ind it helpful to consider whether the innovation that you introduced has had an impact on other Levers for Change in the equity of your Employee Performance Assessment and Feedback System. For example, if the pilot innovation tested by your organization focused on the assignment of oversight roles and accountabilities for employees' fair access to employee performance assessment and feedback, your organization might want to think about whether it should adopt an innovation related to data collection (that is, the Planning and Evaluation Lever for Change) in the Employee Performance Assessment and Feedback System. (See Figure 14, next page.)

5

4•1

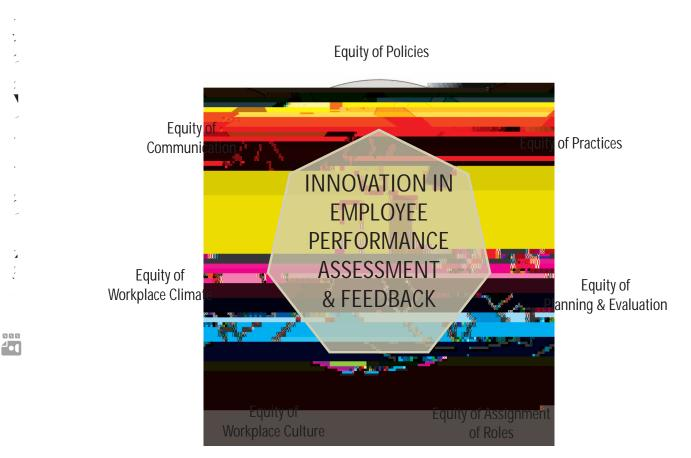


Figure 14: Impact of Innovations on Levers for Change

Continue to next page

### Employee Performance Assessment and Feedback System Toolkit Worksheet #12 Impact of Innovation on Other Levers for Change – New Opportunities for Increasing Equity

### Directions:

Use the worksheet below to record your thoughts about how the pilot innovation you introduced might have "opened doors" for innovation in each of the Levers for Change.

	Levers for Change	If "yes," what was the impact of the innovation on other Levers for Change?	If "yes," are there additional opportunities for strengthening equity of your organization's Employee Performance Assessment and Feedback System using other Levers for Change?
	Did your organization make a change in employee performance assessment and feedback Policies?		
	NoYes Did your organization make a change in employee performance assessment and feedback Practices? NoYes		
	Did your organization make a change in Planning and Assessment (e.g., data collection) related to employee performance assessment and feedback ?		
	Did your organization make a change in Roles and Accountabilities for the equity of employee performance assessment and feedback? NoYes		
	Did your organization make a change in workplace Culture related to employee performance assessment and feedback? NoYes		
*-	Did your organization make a change in workplace Climate of inclusion related to employee performance assessment and feedback? NoYes		
<b>F</b>	Did your organization make a change in Communication related to employee performance assessment and feedback? NoYes		

· · · · · · · · · · · ·

. . . . . . .

;

, 1

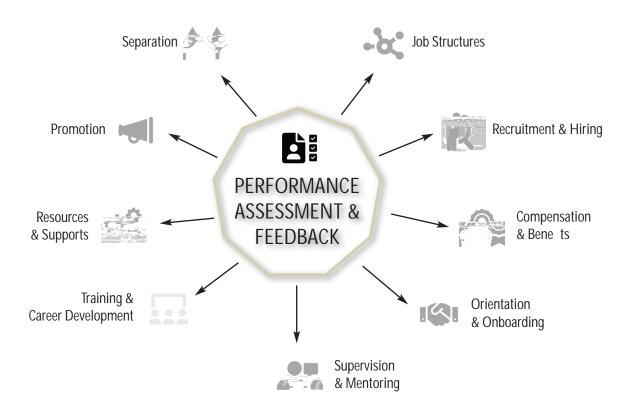
,

Â

≥ 2•1

# Task 3: Consider How Your Innovation in the Employee Performance Assessment and Feedback System Might Have Affected Other Employment Systems

As suggested by Figure 15, innovations introduced to your organization's Employee Performance Assessment and Feedback System might a lect some of the other employment systems. For example, your organization might change some of its bene its options if employees are allowed to work remotely (for example, resources for a home o lice, etc.).



### Figure 15: Connecting Innovation in Employee Performance Assessment and Feedback to New Opportunities for Change in Other Employment Systems

The members of your Equity Initiative Committee can discuss whether the innovation introduced into your Employee Performance Assessment and Feedback System "spilled over" into any other employment systems. Record their observations below.

٦

555

4•1

# Task 4: Make Recommendations for Permanent Adoption of Innovations in Orientation and Onboarding

## Employee Performance Assessment and Feedback System Toolkit Worksheet #13 Communicating Success

#### Directions:

In consultation with the members of the Equity Initiative Committee, the Leader(s) should prepare communications that share messages about the success of the pilot, as well as opportunities for improving the equity of the Employee Performance Assessment and Feedback System at your organization.

Who is the "target audience" (for example, top management, supervisors, employees, HR, etc.)?	What are the most important messages you should share with them?	When should the messages be sent?	How should the messages be delivered (and by whom)?

## Congratulations for navigating your way toward increased equity in the Employee Performance Assessment and Feedback System at your organization!

;

; \

Â

≥>> **∠**•[